
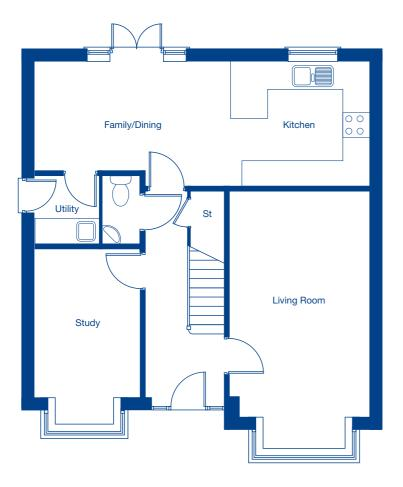
## **Moorfield Park**

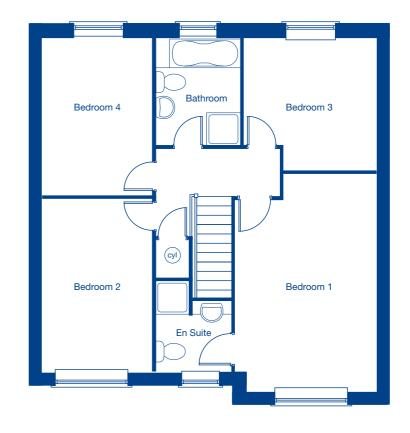
The Bayswater – 4 bedroom detached home





## **Ground Floor**

Living Room	6.15m x 3.34m	20'2" x 10'11"
Kitchen/Family/Dining	8.05m x 2.94m	26'5" x 9'8"
Study	4.16m x 5.51m	13'8" x 8'3"
Detached Single Garage	3.05m x 6.07m	10'0" x 19'11"
Detached Double Garage	6.07m x 6.07m	19'11" x 19'11"



## **First Floor**

Bedroom 1	5.21m x 3.41m	17'1" x 11'2"
Bedroom 2	4.16m x 2.64m	13'8" x 8'8"
Bedroom 3	3.21m x 3.19m	10'6" x 10'5"
Bedroom 4	3.80m x 2.64m	12'6" x 8'8"

These floor plans and images are for guidance and illustrative purposes only and do not form part of any contract. All room sizes are approximate to maximum dimensions and some plots may be subject to additional gable or bay windows. Please ask our Sales Advisor for details on specification and plot specific street scenes. Every effort has been taken to ensure these plans are as accurate as possible at time of printing. However, Jones Homes reserves the right to vary details as may be necessary and without notice. JHL4468/December 2019.